CRYPTOCURRENCY, BLOCKCHAIN,

Dogecoin \$0.039724

8:50 🗷 😂 🖾 🍪 🔾 🕹 🗸 . 🔃

+\$0.031019 (356.34%) Past We

WHY IT MATTERS

And things you should know as a Financial Advisor

*This presentation is for Advisor use only and is intended only for institutional investors.

** Additionally, the content provided is meant for educational and informational purposes only and is not to be considered as Investment or Tax advice.

INTRODUCTION

BLOCKCHAIN





INTRODUCTION

BITCOIN

INTRODUCTION









Brand New Bitmain Antminer S9k 13.5 TH/s Bitcoin miner -...

\$600.00

+ \$40.00 shipping

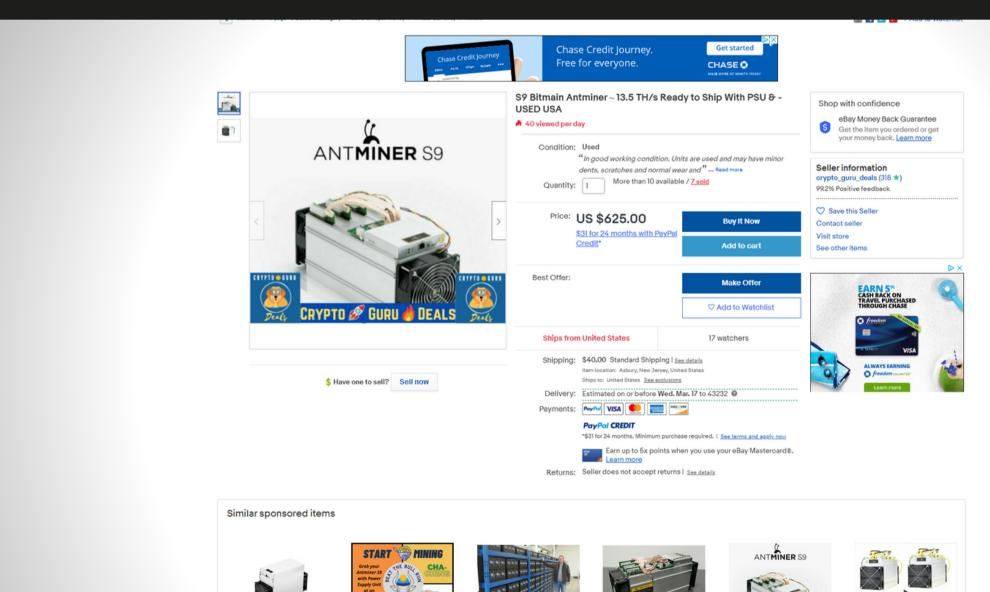
Seller 99,2% positive

\$679.00

+ shipping

Seller 100% positive





\$298.86

+ shipping

Bitcoin Mining Contract 250 TH/s
Bitmain Antminer S9 13.5TH PSU...

Bitcoin Mining Contract 250 TH/s
Bitmain Antminer S9 13.5TH PSU...

Antminer S9i 14T Bitcoin Miner w
PSU 208-240V ONLY UPGRADE...

TH/s Ready to Ship w/ PSU -...

Dual L3 Bitmain Antminer Scrypt
TH/s Ready to Ship w/ PSU -...

ASIC Litecoin - 1000 MH/s with ...

\$675.00

+ \$50.00 shipping

Seller 99.2% positive

\$1,100.00 + \$40.00 shipping

Seller 99,2% positive

\$899.99

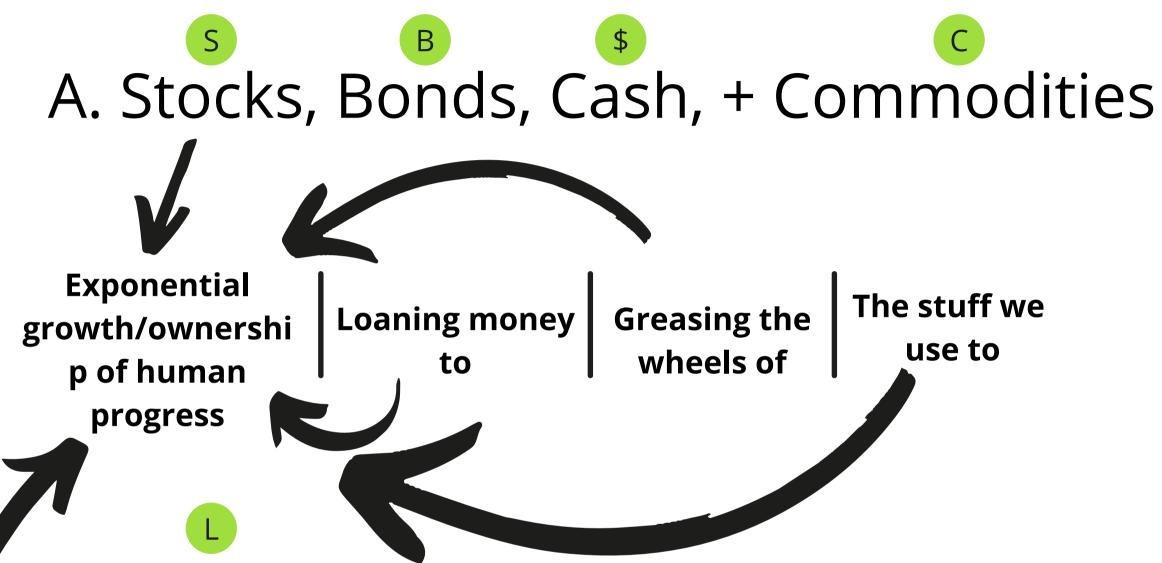
Free shipping

Pre-owned

M

Quick DEMO

UNDERSTANDING ASSET CLASSES + WHERE BLOCKCHAIN MAY END UP FITTING IN



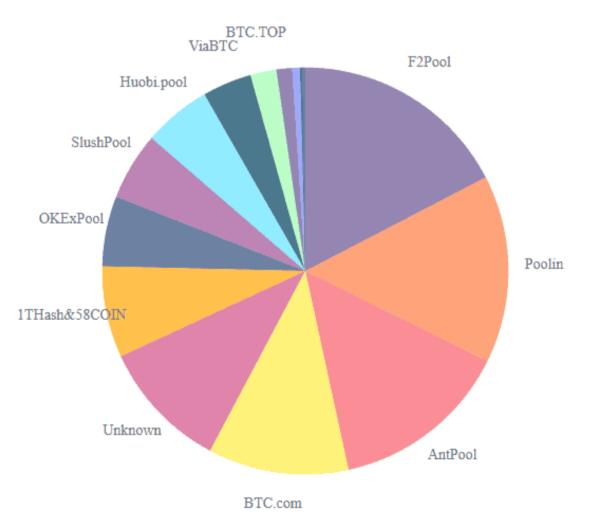
B. Labor = the work & ingenuity we put in to make it possible

*but I'm not convinced...

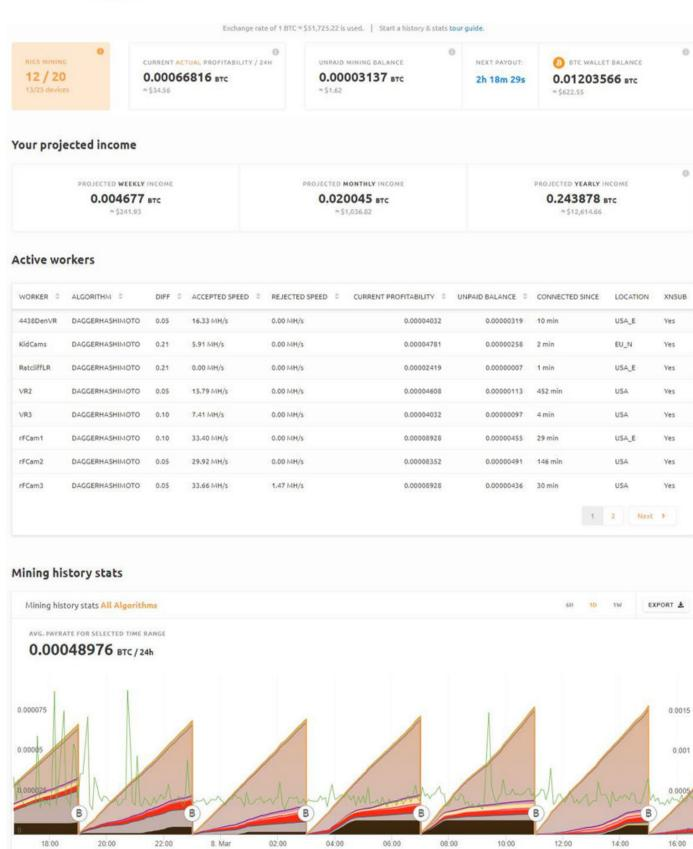
THINKING OF INVESTING IN CRYPTO OR BLOCKCHAIN?

MINE IT

- Complicated
- Capital intensive
- Potential cyber security issues





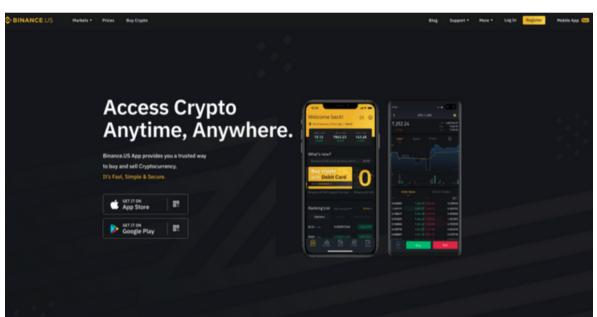



BUY IT

- Crypto exchanges
- Robinhood
- PayPal











FUND/ETF?

- No MF or ETF
- GBTC + ETHE??



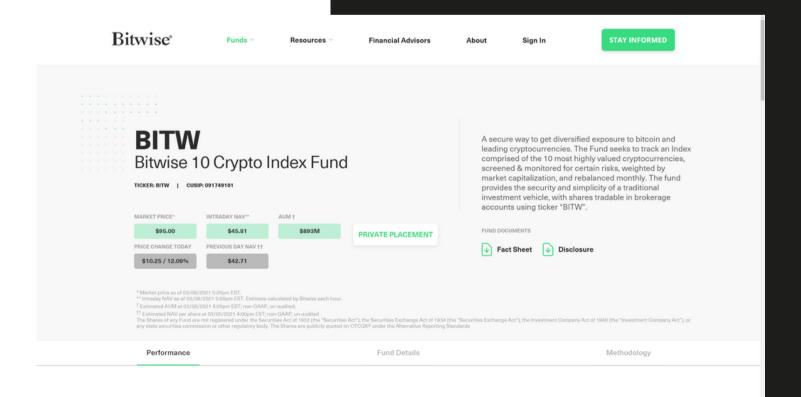
PRIVATE PLACEMENT & TRUSTS

- Accredited, paperwork, minimums, holding periods
- Sell on secondary market
- Buying on secondary market is risky



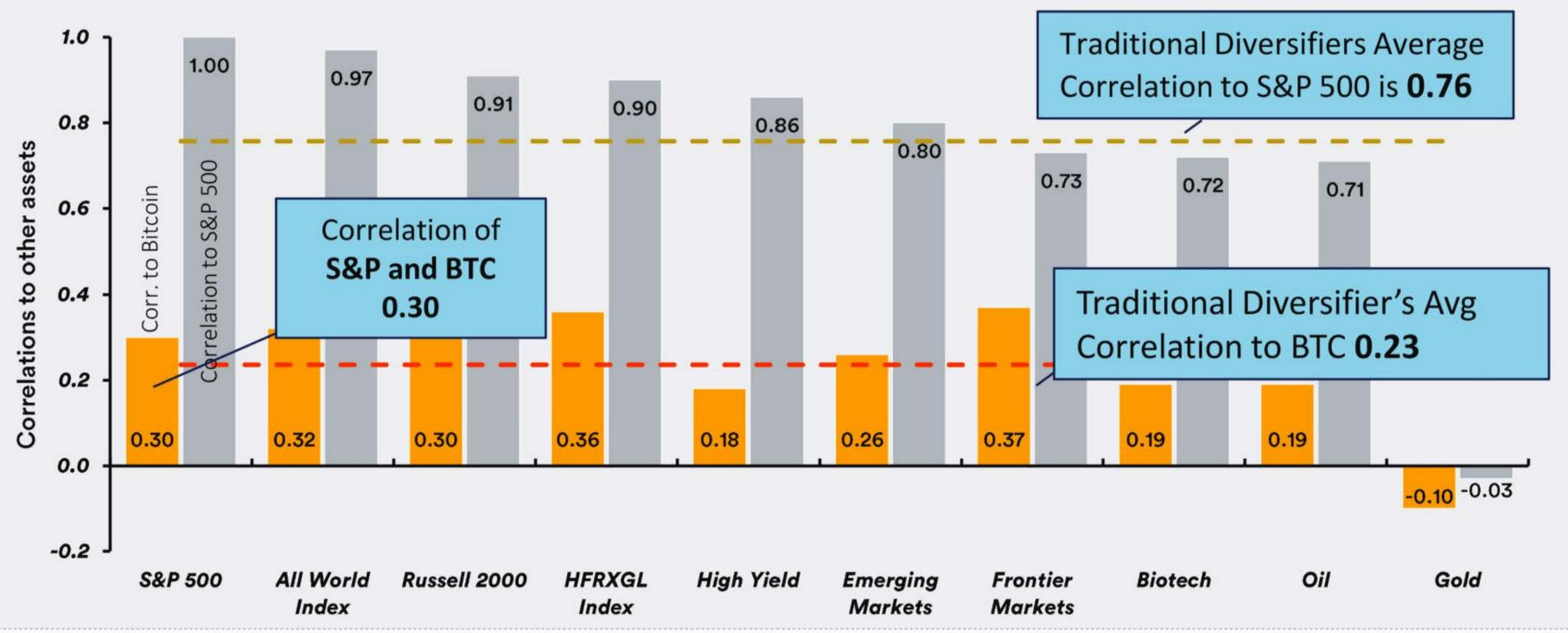


						NET PERFORMANCE AS OF 2/26/2021 ³	
NGLE-ASSET PRODUCTS	Inception Date	Annual Fees	Digital Asset Holdings (millions) ⁴	Minimum Investment	OTC Markets Symbol ⁵	Trailing 12 Months	Since Inception
Grayscale Bitcoin Trust*	09/25/2013	2.0%	\$30,724.6	\$50,000	GBTC	430.2%	31,600.0%
Grayscale Bitcoin Cash Trust	03/01/2018	2.5%	\$141.4	\$25,000	BCHG	52.2%	-63.7%
Grayscale Ethereum Trust	12/14/2017	2.5%	\$4,720.5	\$25,000	ETHE	547.0%	91.6%
Grayscale Ethereum Classic Trust	04/24/2017	3.0%6	\$132.9	\$25,000	ETCG	39.7%	153.3%
Grayscale Horizen Trust	08/06/2018	2.5%	\$28.7	\$25,000		334.9%	93.2%
Grayscale Litecoin Trust	03/01/2018	2.5%	\$255.6	\$25,000	LTCN	186.4%	-20.8%
Grayscale Stellar Lumens Trust	12/06/2018	2.5%	\$24.1	\$25,000	-	532.7%	179.9%
Grayscale Zcash Trust	10/24/2017	2.5%	\$37.0	\$25,000		132.2%	-48.3%



SHOULD CRYPTO BE IN CLIENTS PORTFOLIOS?

Bitcoin's low correlations to other assets could significantly improve portfolio risk characteristics.



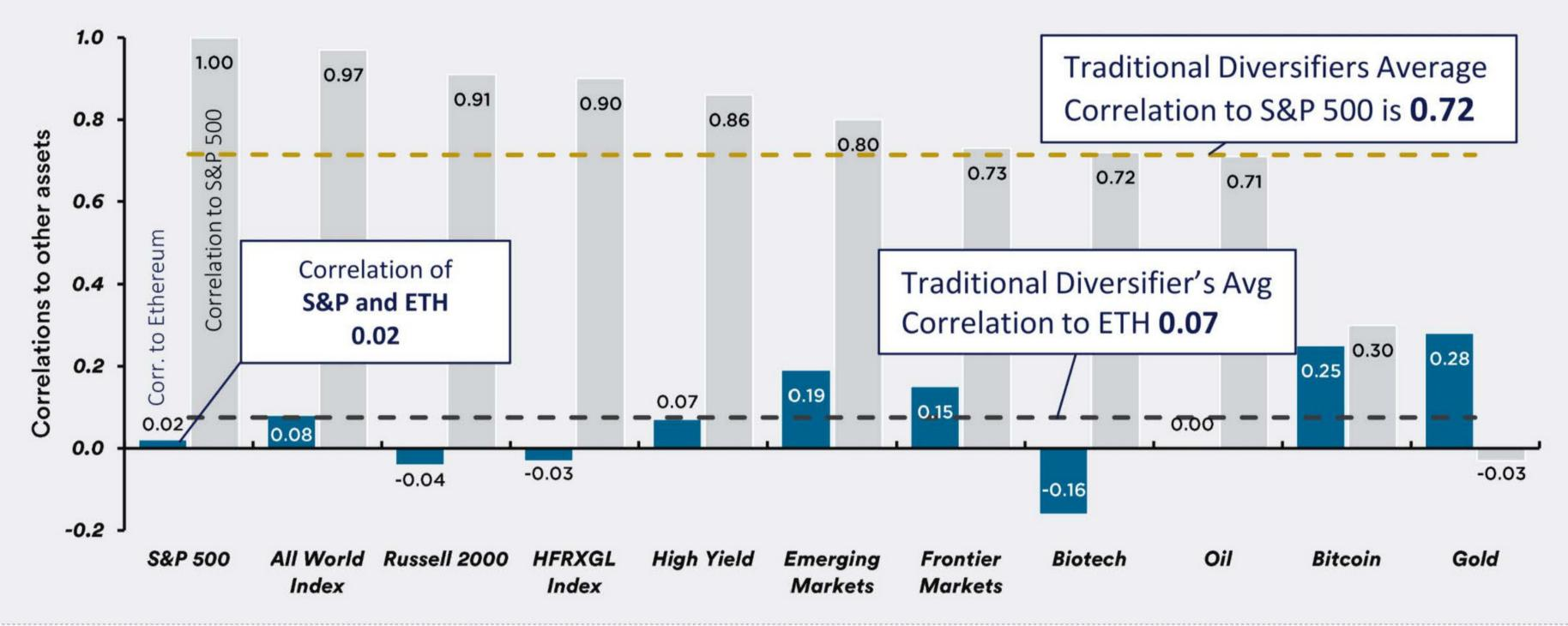
From Dec 31, 2015 to Jan 31, 2021. Data Source: Onramp Research, Bloomberg. The correlations are calculated based on the rolling quarterly returns with daily data frequency of each assets.

Benchmarks provided for performance comparison are for informational purposes only. HFRX Global HF Index (HFRXGL): HFR Global Hedge Fund Index. ACWI: MSCI ACWI Net Total Return USD Index. High Yield Index: Bloomberg Barclays US Corporate High Yield Total Return Index. Frontier Markets: the MSCI Frontier Markets 100 Index. Biotech: the S&P Biotechnology Select Industry Index. Emerging Markets: the MSCI Emerging Markets Index.

Please visit www.onrampinvest.com for more info



Ethereum's low correlations to other assets could significantly improve portfolio risk characteristics.



From Dec 31, 2015 to Jan 31, 2021. Data Source: Onramp Research, Bloomberg. The correlations are calculated based on the rolling quarterly returns with daily data frequency of each assets.

Benchmarks provided for performance comparison are for informational purposes only. HFRX Global HF Index (HFRXGL): HFR Global Hedge Fund Index. ACWI: MSCI ACWI Net Total Return USD Index. High Yield Index: Bloomberg Barclays US Corporate High Yield Total Return Index. Frontier Markets: the MSCI Frontier Markets 100 Index. Biotech: the S&P Biotechnology Select Industry Index. Emerging Markets: the MSCI Emerging Markets Index.

Please visit www.onrampinvest.com for more info



The low correlation argument holds true for major popular digital asset protocols, see correlation matrix below

	S&P 500	All World Index	High Yield	HFRXGL Index	Gold	Emerging Markets	Russell 2000	Oil	Frontier Markets	Biotech	Bitcoin	Ethereum
S&P 500	1.00											
All World Index	0.97	1.00										
High Yield	0.86	0.88	1.00					Tra	ditional	Divarsifi	ar's Avo	
HFRXGL Index	0.90	0.93	0.83	1.00					relation			
Gold	-0.03	0.02	0.10	0.04	1.00							
Emerging Markets	0.80	0.90	0.81	0.82	0.19	1.00		Eth	ereum a	re 0.19	and U.	US
Russell 2000	0.91	0.92	0.83	0.88	-0.19	0.78	1.00					
Oil	0.71	0.73	0.74	0.66	0.00	0.64	0.71	1.00				
Frontier Markets	0.73	0.80	0.71	0.78	0.07	0.82	0.69	0.56	1.00			
Biotech	0.72	0.75	0.59	0.75	-0.10	0.68	0.75	0.48	0.51	1.00		
Bitcoin	0.30	0.32	0.18	0.36	-0.10	0.26	0.30	0.19	0.37	0.19	1.00	
Ethereum	0.02	0.08	0.07	-0.03	0.28	0.19	-0.04	0.00	0.15	-0.16	0.25	1.00

From Dec 31, 2015 to Jan 31, 2021. Data Source: Onramp Research, Bloomberg. The correlations are calculated based on the rolling quarterly returns with daily data frequency of each assets.

Benchmarks provided for performance comparison are for informational purposes only. HFRX Global HF Index (HFRXGL): HFR Global Hedge Fund Index. ACWI: MSCI ACWI Net Total Return USD Index. High Yield Index: Bloomberg Barclays US Corporate High Yield Total Return Index. Frontier Markets: the MSCI Frontier Markets 100 Index. Biotech: the S&P Biotechnology Select Industry Index. Emerging Markets: the MSCI Emerging Markets Index.

Please visit www.onrampinvest.com for more info



CALENDAR YEAR ASSET **CLASS RETURNS**

Traditional Portfolio Returns with a Small Allocation to Bitcoin

<u>2011</u>	2012	<u>2013</u>	<u>2014</u>	<u>2015</u>	<u>2016</u>	2017	2018	<u>2019</u>	2020	2021 YTD	Ann. Return
Bitcoin 1316.67%	Bitcoin 217.88%	Bitcoin 5428.42%	Real Estate 27.24%	Bitcoin 36.16%	Bitcoin 120.32%	Bitcoin 1375.10%	Barclays Agg 0.01%	Bitcoin 94.83%	Bitcoin 305.07%	Bitcoin 12.43%	Bitcoin 215.67%
Blend with 5% BTC 31.44%	Real Estate 18.93%	Blend with 5% BTC 61.00%	S&P 500 13.69%	Blend with 5% BTC 2.79%	Blend with 5% BTC 12.80%	EEM 37.28%	60/40 Traditional -2.63%	S&P 500 31.49%	Blend with 5% BTC 23.85%	EEM 3.07%	Blend with 5% BTC 19.55%
Blend with 1% BTC 14.26%	Blend with 5% BTC 18.46%	S&P 500 32.39%	60/40 Traditional 10.60%	Real Estate 2.14%	S&P 500 11.96%	Blend with 5% BTC 34.27%	Blend with 1% BTC -3.34%	Real Estate 28.92%	S&P 500 18.40%	Commodities 2.63%	S&P 500 13.64%
Barclays Agg 7.84%	EEM 18.22%	Blend with 1% BTC 26.29%	Blend with 1% BTC 9.89%	Blend with 1% BTC 1.40%	Commodities 11.77%	EAFE 25.03%	Real Estate -4.03%	Blend with 5% BTC 26.25%	EEM 18.31%	Blend with 5% BTC 0.07%	Blend with 1% BTC 12.69%
Real Estate 6.05%	EAFE 17.32%	EAFE 22.78%	Blend with 5% BTC 6.48%	S&P 500 1.38%	EEM 11.19%	S&P 500 21.83%	S&P 500 -4.38%	Blend with 1% BTC 23.06%	Blend with 1% BTC 17.50%	HFRX Fund -0.17%	60/40 Traditional 9.92%
60/40 Traditional 4.87%	S&P 500 16.00%	60/40 Traditional 18.03%	Barclays Agg 5.97%	60/40 Traditional 1.05%	Blend with 1% BTC 9.32%	Blend with 1% BTC 20.73%	HFRX Fund -6.72%	60/40 Traditional 22.29%	60/40 Traditional 15.26%	Real Estate -0.28%	Real Estate 8.62%
S&P 500 2.11%	Blend with 1% BTC 13.31%	HFRX Fund 6.72%	HFRX Fund -0.58%	Barclays Agg 0.55%	60/40 Traditional 8.23%	60/40 Traditional 14.55%	Blend with 5% BTC -6.83%	EAFE 22.01%	EAFE 7.82%	Blend with 1% BTC -0.70%	EAFE 5.35%
HFRX Fund -8.87%	60/40 Traditional 11.29%	Real Estate 1.77%	EEM -2.19%	EAFE -0.81%	Real Estate 7.56%	Real Estate 9.84%	Commodities -11.25%	EEM 18.42%	Barclays Agg 7.51%	Barclays Agg -0.72%	EEM 3.91%
EAFE -12.14%	Barclays Agg 4.22%	Barclays Agg -2.02%	EAFE -4.90%	HFRX Fund -3.64%	Barclays Agg 2.65%	HFRX Fund 5.99%	EAFE -13.79%	Barclays Agg 8.72%	HFRX Fund 6.81%	60/40 Traditional -0.89%	Barclays Agg 3.73%
Commodities -13.32%	HFRX Fund 3.51%	EEM -2.60%	Commodities -17.01%	EEM -14.92%	HFRX Fund 2.50%	Barclays Agg 3.54%	EEM -14.57%	HFRX Fund 8.62%	Commodities -3.12%	S&P 500 -1.01%	HFRX Fund 1.24%
EEM -18.42%	Commodities -1.06%	Commodities -9.52%	Bitcoin -57.51%	Commodities -24.66%	EAFE 1.00%	Commodities 1.70%	Bitcoin -73.84%	Commodities 7.69%	Real Estate -5.29%	EAFE -1.07%	Commodities -6.20%

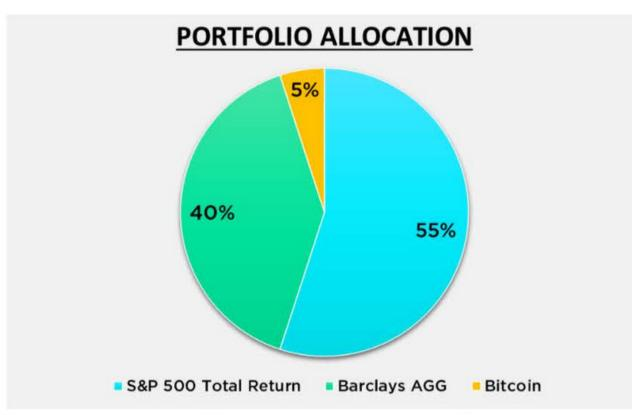
Based on daily data and rebalanced Quarterly (or upon rebalance triggers). 60/40 with Bitcoin portfolios' rebalance triggers are set as 10% of the target allocation for each component. As Bitcoin trades 24/7/365, other assets were valued using the most recent trading price for weekends and market holidays. As of 01/29/2021. Source: OnRamp Research. FOR ILLUSTRATIVE PURPOSES ONLY - NOT FINANCIAL OR INVESTMENT ADVICE.



From 2017 to 2021

8/21 🛗 🦼 🕂 🕂 🕞 🤇

Adding 5% allocation to a 60-40 traditional portfolio



	Target Allocation	Rebalance Triggers
S&P 500 Total Return	55.0%	+/- 5.5%
Barclays AGG	40.0%	+/- 4.0%
Bitcoin	5.0%	+/- 0.5%
Total	100.0%	

Initial Investment	\$100.00		
Rebalance	Quarterly		
Weight Band	10.0%		

Total NO. of rebalances	22	
Out of cycle rebalances	16	

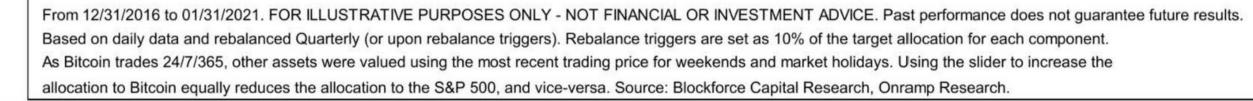
From 2017 to 2021	55-40 with 5% Bitcoin	60-40 Portfolio	Net Change	S&P 500	Bitcoin
Cum. Return	104.1%	56.4%	47.7%	79.5%	3336.0%
Ann. Return	19.1%	11.6%	7.5%	15.4%	137.6%
Ann. Risk	12.6%	12.0%	0.6%	20.4%	80.7%
Sharpe Ratio	1.35	0.86	0.5	0.74	1.48
Sortino Ratio	1.99	1.24	0.7	1.07	2.43
Max Drawdown	21.8%	21.4%	0.5%	33.8%	83.4%

vs S&P 500

Alpha		7.21%		8.83%
Beta		0.96		0.56
Correlation		0.92		0.91
	Drawdo	wn Analys	sis	
o ₈ a Multiple	TO ALLOW	M M	MAL	M W
-10%	, Ax	71		W. AI
-20%		<u> </u>		
60-4	O Portfolio	Drawdown		W.
-30% 55-40	with 5% B	itcoin Draw	down	
—— S&P 5	00 Drawd	own		I.
-40% Dec-16 Jun-17	Dec-17 Jun-1	8 Dec-18 Ju	ın-19 De	c-19 Jun-20 Dec

vs 60-40 Portfolio







QUESTIONS?

Resources:

- OnRamp: https://www.onrampinvest.com/
 - Investors Guide to the Market
- Grayscale: https://grayscale.co/advisors/
 - Grayscale Investor Deck March 2021
- Bitwise: https://www.bitwiseinvestments.com/advisors
 - The Case for Crypto in an Institutional Portfolio